# Women's Hormone Balancing Diet copy

7 days

	Mon	Tue	Wed	Thu	Fri	Sat	Sun
Breakfast	Chocolate Cauliflower Shake	Chocolate Cauliflower Shake	Chocolate Cauliflower Shake	Chocolate Cauliflower Shake	Berry Beet Smoothie Bowl	Berry Beet Smoothie Bowl	Berry Beet Smoothie Bowl
Snack 1	Protein Packed Deviled Eggs	Protein Packed Deviled Eggs	Avocado Toast with a Poached Egg	Avocado Toast with a Poached Egg	Avocado Toast with a Poached Egg	Bloat-Fighting Tropical Smoothie	Bloat-Fighting Tropical Smoothie
Lunch	Roasted Sweet Potato & Brussels Sprouts Salad	Egg Roll in a Bowl	Roasted Sweet Potato & Brussels Sprouts Salad	15 Minute Halibut with Dill Pesto	Sausage & Sauerkraut Skillet	Baked Salmon with Broccoli & Quinoa	Kale Caesar Salad with Blackened Chicken
Snack 2	Grapefruit	Grapefruit	Grapefruit	Apple Slices & Nori Crisps	Apple Slices & Nori Crisps	Apple Slices & Nori Crisps	Apple Slices & Nori Crisps
Dinner	Egg Roll in a Bowl	Roasted Sweet Potato & Brussels Sprouts Salad	15 Minute Halibut with Dill Pesto	Sausage & Sauerkraut Skillet	Baked Salmon with Broccoli & Quinoa	Kale Caesar Salad with Blackened Chicken	Baked Salmon with Broccoli & Quinoa



# Women's Hormone Balancing Diet copy

69 items

## Fruits



## Breakfast

1/2 cup Almond Butter
1 1/2 tbsps Maple Syrup

## Seeds, Nuts & Spices

1 tsp Black Pepper
1 tsp Cayenne Pepper
1/4 cup Chia Seeds
1 tsp Cumin
1 tbsp Paprika
1/4 cup Pumpkin Seeds
1 1/2 tsps Sea Salt
0 Sea Salt & Black Pepper
1/3 cup Slivered Almonds

#### Frozen

8	cups	Frozen	Cauliflower
~		<b>-</b>	

- 3 cups Frozen Mango
- 3 cups Frozen Raspberries

#### Vegetables

- 14 cups Baby Spinach
- 2 cups Bean Sprouts
- 3 Beet
- 12 cups Broccoli
- 6 cups Brussels Sprouts
- 1/2 cup Cherry Tomatoes
- 6 cups Coleslaw Mix
- 3 Cucumber
- 1/4 cup Fresh Dill
- 8 Garlic
- 1 tbsp Ginger
- 7 stalks Green Onion
- 4 cups Kale Leaves
- 1 cup Mint Leaves
- 8 cups Mixed Greens
- 1 cup Parsley
- 1/2 cup Radishes
- 3 Sweet Potato
- 4 cups Swiss Chard
- 1 tbsp Thyme
- 2 Yellow Onion

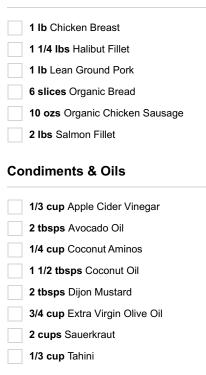
## **Boxed & Canned**

- 3 cups Lentils
- 1 1/2 cups Quinoa
- 2 cans Tuna

#### Baking

1 cup Cacao Powder 3 tbsps Pitted Dates

## Bread, Fish, Meat & Cheese



#### Cold



## Other

2 cups Chocolate Protein Powder
10 Ice Cubes
1/4 cup Maca Powder
16 Nori Sheets
1 tbsp Schisandra Berry Powder
4 2/3 cups Water



# **Chocolate Cauliflower Shake**

7 ingredients · 5 minutes · 4 servings



## Directions

1. In your blender, combine all ingredients. Blend until smooth, pour into glasses and enjoy!

## Notes

Make it Mocha Replace half of the almond milk with chilled coffee.

Likes it Sweeter Add pitted medjool dates.

No Maca Powder Leave it out or use cinnamon instead.

- 4 cups Frozen Cauliflower
- 4 Banana (frozen)
- 1/4 cup Almond Butter
- 1/2 cup Cacao Powder
- 1 cup Chocolate Protein Powder
- 4 cups Unsweetened Almond Milk
- 2 tbsps Maca Powder



# **Berry Beet Smoothie Bowl**

6 ingredients · 10 minutes · 6 servings



#### Directions

- 1. In your blender or food processor, combine the beet, frozen mango, frozen raspberries, dates, schisandra berry powder and milk. Blend until smooth and thick.
- 2. Transfer to a bowl and add toppings. Enjoy!

#### Notes

#### **Topping Ideas**

Blueberries, raspberries, strawberries, mango, chia seeds, bee pollen, or shredded coconut.

#### No Schisandra Berry Powder


Leave it out, or use acai powder instead.

- 3 Beet (medium, peeled and diced)
- 3 cups Frozen Mango
- 3 cups Frozen Raspberries
- 3 tbsps Pitted Dates
- 1 tbsp Schisandra Berry Powder
- 3 cups Unsweetened Almond Milk



# **Protein Packed Deviled Eggs**

7 ingredients · 20 minutes · 4 servings



## Directions

- 1. Hard boil your eggs.
- 2. Once cool, peel the eggs and slice them in half. Remove the yolk and add it to a bowl. Add in the tuna, avocado and green onion. Season with sea salt and black pepper to taste. Mix and mash very well and then stuff the mixture back into the eggs. Sprinkle with paprika and enjoy with cucumber slices on the side.

- 8 Egg (hard boiled)
- 2 cans Tuna (drained)
- 1 Avocado
- 2 stalks Green Onion (chopped)
- Sea Salt & Black Pepper (to taste)
- 1 tsp Paprika
- 1 Cucumber (sliced)



# Avocado Toast with a Poached Egg

6 ingredients · 15 minutes · 2 servings



## Directions

- 1. Toast bread.
- 2. Cut avocado in half, remove the pit and cut into fine slices. Layer avocado on the toast, mash with a fork and season with a bit of sea salt and black pepper.
- 3. Crack your egg into a bowl.
- 4. Bring a pot of water to a rolling boil on your stovetop. Add sea salt and vinegar. Begin stirring your water with a spoon to create a whirlpool. Carefully add your egg into the whirlpool. Cook for 3 to 4 minutes then use a slotted spoon to carefully remove from the poached egg onto a plate lined with paper towel to soak up the excess liquid.
- **5.** Transfer the egg to the top of your toast and season again with sea salt and pepper. Enjoy!

- 2 slices Organic Bread (we like Dimpflmeier)
- 1 Avocado
- Sea Salt & Black Pepper (to taste)
- **2** Egg
- 2 tbsps Apple Cider Vinegar
- 1/4 tsp Sea Salt



# **Bloat-Fighting Tropical Smoothie**

8 ingredients · 5 minutes · 2 servings



## Directions

1. Add all ingredients to blender and blend until smooth. Pour into a glass and enjoy!

## Notes

Likes it Sweet Add raw honey.

**More Protein** Add hemp seeds or a scoop of vanilla protein powder.

No Papaya

Use extra pineapple or other fruit like mango or oranges.

- 1 cup Papaya (chopped)
- 1 cup Pineapple (chopped)
- 1 Cucumber (chopped)
- 5 Ice Cubes
- 1/2 cup Mint Leaves
- 1 cup Baby Spinach
- 2 tbsps Chia Seeds
- 1 cup Water



## **Roasted Sweet Potato & Brussels Sprouts Salad**

11 ingredients · 30 minutes · 6 servings



#### Directions

- 1. Preheat the oven to 425°F (218°C). Line a large baking sheet with parchment paper.
- Combine the diced sweet potato and brussels sprouts in a bowl. Add olive oil and season with sea salt and black pepper to taste. Toss well then spread across the baking sheet. Bake in the oven for 30 minutes or until both vegetables are cooked through and starting to brown.
- **3.** While the vegetables roast, combine the tahini, maple syrup, water, cayenne pepper and sea salt in a jar. Seal with a lid and shake well to mix. Set aside.
- 4. Remove the roasted vegetables from the oven and place back in the mixing bowl. Add in the lentils. Mix well.
- 5. Divide spinach between bowls. Top with lentils and roasted vegetable mix. Drizzle with desired amount of dressing. Enjoy!

#### Notes

No Brussels Sprouts

Use broccoli instead.

No Lentils

Use your choice of protein. Chickpeas, grilled chicken or ground meat work well.

#### Ingredients

- **3** Sweet Potato (medium. sliced into 1 inch cubes)
- 6 cups Brussels Sprouts (washed and halved)
- 1 1/2 tbsps Extra Virgin Olive Oil
- Sea Salt & Black Pepper (to taste)
- 1/3 cup Tahini
- 1 1/2 tbsps Maple Syrup
- 1/3 cup Water (warm)


**1/3 tsp** Cayenne Pepper (less if you don't like it spicy)

- 1/8 tsp Sea Salt
- 3 cups Lentils (cooked, drained and rinsed)
- 12 cups Baby Spinach (chopped)



# Grapefruit

1 ingredient · 5 minutes · 2 servings



## Directions

1. Cut grapefruit in half and place in a bowl. Use a sharp knife to cut around the circumference. Use a spoon to scoop out individual sections. Enjoy!

## Notes

**Cut the flavour** Sprinkle with a pinch of sea salt. Ingredients

2 Grapefruit



# Apple Slices & Nori Crisps

3 ingredients · 5 minutes · 4 servings



## Directions

- 1. Cut nori sheets into quarters with scissors. Brush sheets very lightly with olive oil. Heat a large pan over medium heat and toast the nori sheets about 30 seconds per side.
- 2. Slice apples and divide onto plates with nori crisps. Enjoy!

Notes

**Save Time** Buy pre-toasted nori sheets.

## Ingredients

8 Nori Sheets3/4 tsp Extra Virgin Olive Oil

4 Apple (medium)



# Egg Roll in a Bowl

9 ingredients · 30 minutes · 4 servings



## Directions

- 1. Heat the avocado oil in a pan over medium-high heat. Add the yellow onion, green onion, garlic, and ginger. Cook for 3 to 5 minutes, stirring frequently, until soft.
- **2.** Add the pork and break it up as it cooks. Cook for about 7 to 10 minutes, or until cooked through.
- **3.** Stir in the coleslaw mix, bean sprouts, and coconut aminos. Stir for 5 minutes, or until veggies have softened. Transfer to bowls and enjoy!

#### Notes

No Coconut Aminos

Use tamari or soy sauce instead.

#### Meat-Free

Replace the ground meat with scrambled eggs or tofu.

- 2 tbsps Avocado Oil
- 1 Yellow Onion (medium, diced)
- 5 stalks Green Onion (diced)
- 4 Garlic (cloves, minced)
- 1 tbsp Ginger (peeled and grated)
- 1 Ib Lean Ground Pork
- 6 cups Coleslaw Mix
- 2 cups Bean Sprouts
- 1/4 cup Coconut Aminos



# **15 Minute Halibut with Dill Pesto**

10 ingredients · 15 minutes · 4 servings



#### Directions

- 1. In a food processor, combine the parsley, dill, slivered almonds, olive oil, lemon juice and garlic. Season with sea salt and black pepper to taste and blend well until a thick paste forms. Transfer to a bowl and set aside.
- 2. Season halibut with sea salt and black pepper. Heat coconut oil in a cast iron skillet over medium-high heat. Cook fish for 3 to 4 minutes per side, or until golden. Fish should flake with a fork when finished.
- **3.** Divide mixed greens between plates. Set halibut on the greens and top with a large dollop of pesto. Enjoy!

#### Notes

#### Nut Free

Use pumpkin seeds or sunflower seeds instead.

## Save Time

Blend up the pesto in advance.

#### More Carbs

Serve it with rice, quinoa or roasted mini potatoes.

- 1 cup Parsley (packed)
- 1/4 cup Fresh Dill (packed)
- 1/3 cup Slivered Almonds
- 3 tbsps Extra Virgin Olive Oil
- 1 Lemon (juiced)
- 1 Garlic (clove)
- Sea Salt & Black Pepper
- 1 1/4 Ibs Halibut Fillet
- 1 1/2 tsps Coconut Oil
- 8 cups Mixed Greens (or Arugula)



# Sausage & Sauerkraut Skillet

7 ingredients · 40 minutes · 4 servings



#### Directions

- 1. Preheat oven to 350°F (177°C). Line a baking sheet with parchment paper. Add sausage and bake for 30 minutes or until cooked through. Remove from oven and cut into 1/4" pieces.
- 2. Heat coconut oil in a frying pan over medium heat. Add yellow onion and apple. Saute just until onion is translucent (about 5 minutes). Add garlic and saute for another minute.
- **3.** Add swiss chard and continue to saute just until it is wilted. Reduce heat to low and add in chopped sausage and sauerkraut and saute for another minute or until heated through. Remove from heat and divide into bowls. Enjoy!

#### Notes

#### Leftovers

Store in an airtight container in the fridge up to three days.

#### Vegan and Vegetarian

Skip the sausage and use cooked lentils instead.

#### No Swiss Chard

Use kale or spinach instead.

## Ingredients

- 10 ozs Organic Chicken Sausage
- 1 tbsp Coconut Oil
- 1 Yellow Onion (diced)
- 2 Apple (peeled, cored and diced)
- 2 Garlic (cloves, minced)

**4 cups** Swiss Chard (washed, stems removed and chopped)

2 cups Sauerkraut (liquid drained off)



## Baked Salmon with Broccoli & Quinoa

7 ingredients · 20 minutes · 6 servings



#### Directions

- 1. Preheat the oven to 450°F (232°C) and line a baking sheet with parchment paper.
- 2. Place the salmon fillets on the baking sheet and season with sea salt and black pepper.
- Toss the broccoli florets in olive oil and season with sea salt and black pepper. Add them
  to the baking sheet, arranging them around the salmon fillets. Bake the salmon and
  broccoli in the oven for 15 minutes, or until the salmon flakes with a fork.
- 4. While the salmon cooks, combine the quinoa and water together in a saucepan. Bring to a boil over high heat, then reduce to a simmer. Cover and let simmer for 12 to 15 minutes, or until all water is absorbed. Remove lid and fluff with a fork. Set aside.
- Remove the salmon and broccoli from the oven and divide onto plates. Serve with quinoa and a lemon wedge. Season with extra sea salt, black pepper and olive oil if you like. Enjoy!

#### Notes

Leftovers Store covered in the fridge up to 2 days.

**Speed it Up** Cook the quinoa ahead of time.


Vegan Use tofu steaks instead of salmon fillets.

- 2 Ibs Salmon Fillet
- Sea Salt & Black Pepper (to taste)
- 12 cups Broccoli (sliced into small florets)
- 3 tbsps Extra Virgin Olive Oil
- 1 1/2 cups Quinoa (uncooked)
- 2 1/4 cups Water
- 3/4 Lemon (sliced into wedges)



# Kale Caesar Salad with Blackened Chicken

15 ingredients · 50 minutes · 4 servings



#### Directions

- Preheat oven to 420°F (216°C). Take your garlic bulb and peel away the skin so the cloves are showing. Use a knife to slice the top off the garlic head. Drizzle with olive oil, season with a bit of sea salt and black pepper and wrap in foil. Bake in the oven for 30 minutes.
- 2. Remove garlic from oven and set aside until cool. Reduce oven to 350°F (177°C) and lightly oil a baking sheet.
- **3.** In a bowl, mix together paprika, salt, cayenne pepper, cumin, thyme and black pepper. Rub the chicken breasts with a bit of extra virgin olive oil then coat both sides evenly with the spice mixture.
- 4. Heat a cast iron skillet over high heat for 5 minutes or until it is smoking hot. Place the chicken in the hot pan and cook for about 1 minute or until blackened to your liking. Flip and cook for another minute. Then place the chicken breasts on the baking sheet and bake in oven for 10 minutes (or until centre is no longer pink).
- Meanwhile, make your creamy garlic dressing by taking your roasted garlic and squeezing it out into a food processor or magic bullet. Add in oil, lemon juice, mustard and season with a bit of sea salt. Blend until creamy.
- Add kale leaves, radishes, cherry tomatoes and pumpkin seeds to a large mixing bowl. Toss with desired amount of dressing.
- 7. Plate salad and top with blackened chicken. Season with fresh ground pepper. Enjoy!

#### Notes

#### Vegetarian

Swap the chicken for roasted chickpeas.

- 1 Garlic (entire bulb)
- 1 Ib Chicken Breast
- 2 tsps Paprika
- 1/2 tsp Sea Salt
- 1/2 tsp Cayenne Pepper
- 1 tsp Cumin
- 1 tbsp Thyme
- 1 tsp Black Pepper
- 1/3 cup Extra Virgin Olive Oil
- 1/2 Lemon (juiced)
- 2 tbsps Dijon Mustard
- 4 cups Kale Leaves
- 1/2 cup Radishes (thinly sliced)
- 1/2 cup Cherry Tomatoes (halved)
- 1/4 cup Pumpkin Seeds

